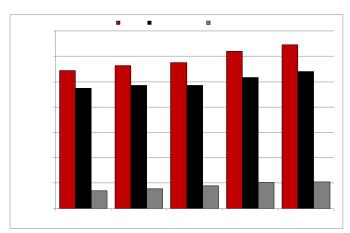




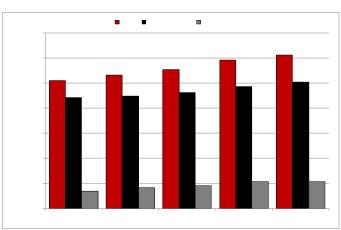
1500 N. Patterson St. Valdosta, GA 31968 Phone (229) 245-6517 • www.valdosta.edu/sra

This information has been compiled by Strategic Research and Analysis in an effort to provide useful and timely information to the Valdosta State University community. This information will be updated each semester, upon the availability of official data. Please contact Strategic Research and Analysis with any questions regarding this publication.



Source: VSU SRA Analysis of EAS Portal, April 2011.

Ethnicity



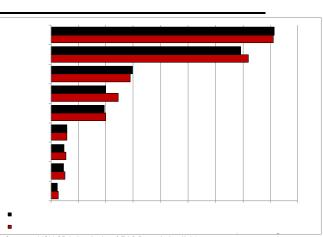
Source: VSU SRA Analysis of EAS Portal, April 2011.

Source: VSU SRA Analysis of EAS Portal, April 2011.

Source: VSU SRA Analysis of SIRS Data, April 2011.

Economic Development Region	Spring 2010	Spring 2011	Percent Change (Spring 2010 to Spring 2011)
Southwest*	4,071	4,050	-0.5%
Metro Atlanta	3,457	3,597	4.0%
Southeast	1,484	1,443	-2.8%
Out of State	994	1,222	22.9%
Central	972	995	2.4%
Northeast	289	287	-0.7%
East Central	239	278	16.3%
West Central	230	256	11.3%
Northwest	117	133	13.7%
Total	11,853	12,261	3.4%

* Valdosta is included in the Southwest Economic Development Region. Source: VSU SRA Analysis of EAS Portal, April 2011.



Source: VSU SRA Analysis of EAS Portal, April 2011.